
Flexible solutions



Walsted Stainless Steel Forklifts and Powered Pallet Jacks

Delivering the highest quality since 1948. Walsted trucks are made to order to meet your demanding applications in hygienic or caustic environments. Each truck is built for a lifetime of use and backed by Servolift's 100% parts, shipping and labor guarantee.



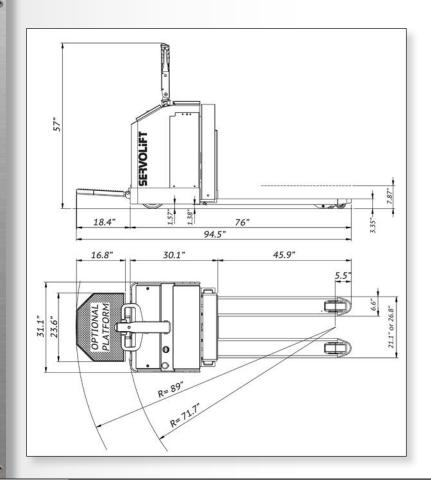
Powered Pallet Jack

Туре	Item Description	Data
Capacity	Total Load	2500 Kg / 5513 Lbs
Power System	Electrical	Battery
Steering	Power Assist System	Walking or Platform
Turning Radius	Without Load and platform	71.7"
Turning Radius	Without Load and with platform	89"
Driving Speeds	Without load / With load @ mph	3.72/3.35 - 7.14/5.28**
Weight	Without Battery	600 Kg / 1323 lbs
Braking System	Type	Electric
Parking Brake	Type	Electric
Battery	Type	Lead Acid (ASM optional)
Battery Power	Power	24 VDC / 344 Ah
Battery Weight	for std. Lead Acid 24/344	262 Kg / 577 Lbs
Motors	Drive Motor - Two (2) units	3 Kw / 4 Hp (total)
	Pump Motor	2.2 Kw / 3Hp
Speed Control	Variable	Electronic

^{**} Without Platform

Specifications subject to change without notice.

We can customize any dimension you require





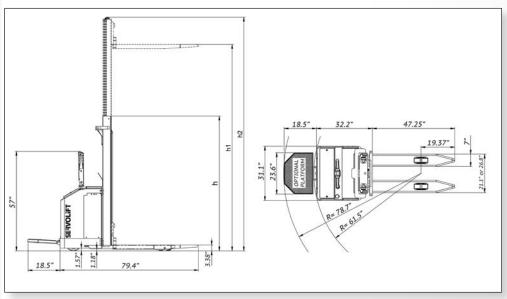
Walkie Stacker Truck

Туре	Item Description	Data	
Power System	Electrical	Battery	
Steering	Power Assist System Walking or Pla		
Turning Radius	Without Load and platform	61.5"	
Turning Radius	Without Load and with platform 78.7"		
Driving Speeds	Without load / With load @ mph	3.72/3.35 - 7.14/5.28**	
Weight	Without Battery	950 Kg / 2095 lbs	
Braking System	Туре	Electric	
Parking Brake	Туре	Electric	
Battery	Туре	Lead Acid (ASM optional)	
Battery Power	Power	24 VDC / 344 Ah	
Battery Weight	for std. Lead Acid 24/344	262 Kg / 577 Lbs	
Motors	Drive Motor - Two (2) units	3 Kw / 4 Hp (total)	
	Pump Motor	2.2 Kw / 3Hp	
Speed Control	Variable	Electronic	

^{**} Without Platform

Specifications subject to change without notice. We can customize any dimension you require

Mast Type	h	h1	h2	Free Lift	Capacity @24" LC
Simplex	73.3″	78.7″	94.3"	77.8″	3308 Lbs / 1500 Kg
Duplex	87"	137.8″	153.3"	7.3"	2205 Lbs / 1000 Kg
Duplex	77"	118″	133.7″	7.3"	2756 Lbs / 1520 Kg
Duplex	67.3"	98.4"	114"	7.3"	3308 Lbs / 1500 Kg
Duplex	57.4"	78.7″	94.3"	7.3"	3308 Lbs / 1500 Kg
Triplex	67.5"	137.8″	137.8″	49.8"	2756 Lbs / 1520 Kg
Triplex	74"	157.5"	173″	56.3"	2425 Lbs / 1250 Kg
Triplex	76.7"	165.4"	181″	58.9"	2315 Lbs / 1050 Kg
Triplex	79.4"	173.2″	189″	61.6″	2208 Lbs / 1000 Kg





Stand-Up Rider Forklift

Туре	Item Description	Data
Power System	Electrical	Battery
Steering	Power Assist System Electri	
Tires	Solid	Tandem front, Dual rear
Driving Speeds	Without Load / With Load @ mph	5.2/4.66
Lifting Speed	Inches per second without load / With Load	12" / 6.29"
Weight	Without Battery	1180 Kg / 2602 lbs
Maximum Grade	Without Load / With Load	12% / 8%
Braking System	Foot Pedal	Electric
Parking Brake	Type	Electric
Battery	Type	Lead Acid (ASM optional)
Battery Power	Power	24 VDC / 270 Ah
Battery Weight	for std. Lead Acid 24/344	252 Kg / 555 Lbs
Motors	Drive Motor	2.1 Kw / 2.81 Hp (total)
	Pump Motor	3 Kw / 4 Hp
Speed Control	Variable	Electronic
Transmission	Туре	Gearbox
Specifications sub	ject to change without notice.	•

We can customize any dimension you require

Mast	h3	h4	h1	Capacity Model SBE/SFR1000	Capacity Model SBE/SFR1500
Simplex	73.3"	78.7″	94.3"	2205 Lbs / 1000 Kg	3308 Lbs / 1500 Kg
Duplex	87″	137.8″	153.3"	1764 Lbs / 800 Kg	1764 Lbs / 800 Kg
Duplex	77″	118″	133.7"	2208 Lbs / 1000 Kg	2208 Lbs / 1000 Kg
Duplex	67.3"	98.4"	114″	3308 Lbs / 1500 Kg	3308 Lbs / 1500 Kg
Duplex	57.4"	78.7″	94.3"	3308 Lbs / 1500 Kg	3308 Lbs / 1500 Kg

